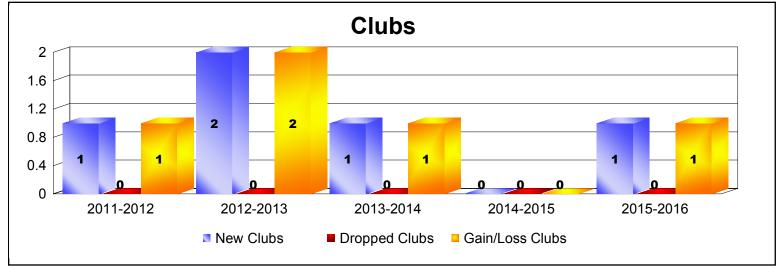
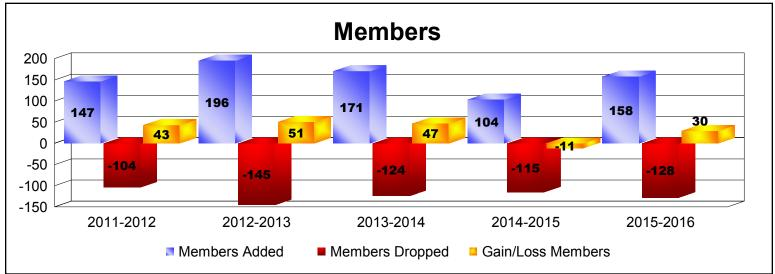
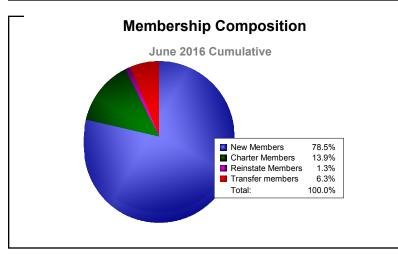
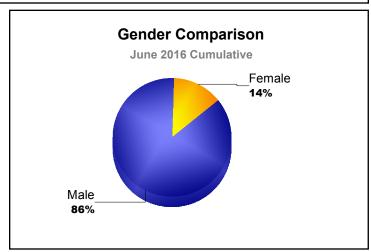
District 111SM As of June 2016 Cumulative

Year	New Clubs	Dropped Clubs	Gain/ Loss Clubs	New Members	Charter Members	Reinstate Members	Transfer Members	Total Member Added	Total Members Dropped	Gain/ Loss Members
2011-2012	1	0	1	115	22	0	10	147	-104	43
2012-2013	2	0	2	116	40	29	11	196	-145	51
2013-2014	1	0	1	130	27	1	13	171	-124	47
2014-2015	0	0	0	98	0	0	6	104	-115	-11
2015-2016	1	0	1	124	22	2	10	158	-128	30
Average	1	0	1	117	22	6	10	155	-123	32









MBR0065 Page 1 of 1 9/15/2016 10:42:46AM